

POWER TRANSFORMER Chassis Mount: Single Secondary

F-7X

Electrical Specifications (@25C)

- 1. Maximum Power: 15.0 VA
- 2. Primary: 115V 50/60 Hz
- 3. Secondary: 5.0VCT @ 3.0 Amps
- 4. Voltage Regulation: 20 % TYP @ full load to no load
- 5. Temperature Rise: 35C TYP (45C MAX allowed)

Description:

The F-7X is part of a series which has a long history of reliable service in the field, made from a proven design and constructed with UL recognized materials.

Construction:

Wound on a single channel nylon bobbin. Materials are UL recognized, Class B (130° C) rated.

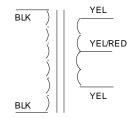
Safety:

These products are 100% hipot tested with an insulation of 1500V between primary and secondary windings as well as between the primary / secondary windings and the core.

Dimensions:		Units: In inches		
А	В	С	D	
1.937	3.312	2.00	2.812	

Mounting Hole Diameter: 0.187 in Weight: 1.30 lbs

Schematic:



Connections:

Transformer is provided with 7" (178mm) long, 0.25" (6mm) stripped and tinned, stranded UL 1015 lead wire. Primaries are 22 AWG, Secondaries are 18 AWG.

Primary: Black to Black Secondary: Yellow to Yellow

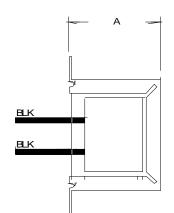
RoHS Compliance: As of manufacturing date February 2016, all standard products meet the requirements of 2015/863/EU, known as the RoHS 3 initiative.

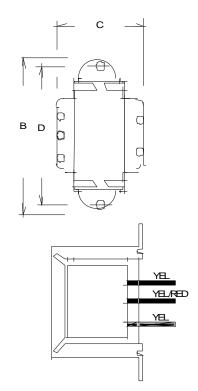
* Upon printing, this document is considered "uncontrolled". Please contact Triad Magnetics' website for the most current version.

Web: www.TriadMagnetics.com Phone 951-277-0757 Fax 951-277-2757

460 Harley Knox Blvd. Perris, California 92571







Publish Date: April 28, 2023