

POWER TRANSFORMER Chassis Mount: Single Secondary

F-3112X

Electrical Specifications (@25C)

- 1. Maximum Power: 3.5 VA
- 2. Primary:

Series: 230V 50/60 Hz Parallel: 115V 50/60 Hz

- 3. Secondary: 14.0VCT @ 0.25 Amps
- 4. Voltage Regulation: 30 % TYP @ full load to no load
- 5. Temperature Rise: 35C TYP (45C MAX allowed)

Description:

The F-3112X is part of a series which has a long history of reliable service in the field, made from a proven design and constructed with UL recognized materials.

Construction:

Wound on a single channel nylon bobbin. Materials are UL recognized, Class B (130° C) rated.

Safety:

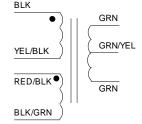
These products are 100% hipot tested with an insulation of 1500V between primary and secondary windings as well as between the primary / secondary windings and the core.

Dimensions: Units: In inches

А	В	С	D
1.375	2.375	1.50	2.00

Mounting Hole Diameter: 0.187 in Weight: 0.30 lbs

Schematic:



Connections:

Transformer is provided with 7" (178mm) long, 0.25" (6mm) stripped and tinned, stranded 22 AWG, UL1015 lead wire.

Primary:

Series: Jumper YEL/BLK to RED/BLK, apply between BLK and BLK/GRN Parallel: Jumper BLK to RED/BLK and YEL/BLK to BLK/GRN, apply between BLK and BLK/GRN

Secondary: Green to Green

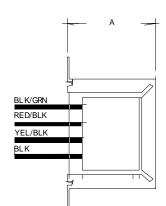
RoHS Compliance: As of manufacturing date February 2016, all standard products meet the requirements of 2015/863/EU, known as the RoHS 3 initiative.

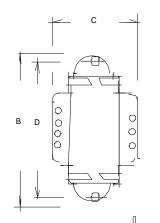
* Upon printing, this document is considered "uncontrolled". Please contact Triad Magnetics' website for the most current version.

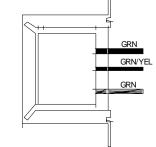
Web: www.TriadMagnetics.com
Phone 951-277-0757
Fax 951-277-2757

460 Harley Knox Blvd. Perris, California 92571









Publish Date: April 27, 2023